

# **ADOLESCENT HEALTH HIGHLIGHT**

Publication # 2013-5 December 2013

#### **Fast Facts**

- **1.** Teen childbearing is associated with negative outcomes for teen parents, their children, and society.<sup>1</sup>
- 2. The vast majority of all pregnancies among adolescents (eight in 10) are unintended—that is, they were either unwanted or they occurred before the adolescents were ready to be parents.<sup>2</sup>
- 3. It is estimated that 14 percent of 15-year-old adolescent females will give birth by their 20th birthday, although the exact percentage varies by race/ethnicity and geographic region.<sup>3</sup>
- **4.** Almost one in five teen births occur to teens who already have at least one baby.<sup>5</sup>
- **5.** Teen pregnancy and birth rates have declined almost continuously since the early 1990s and are currently at historic lows. <sup>5,6</sup>
- **6.** The teen birth rate in the U.S. remains higher than those for other industrialized countries, including Canada and the United Kingdom.<sup>7</sup>

## **Teen Pregnancy and Childbearing**

By Elizabeth Wildsmith, Ph.D., Megan Barry, B.A., Jennifer Manlove, Ph.D., and Brigitte Vaughn, M.S.



Teen childbearing is associated with negative outcomes for teen parents, their children, and society. Adolescents who have a baby are less likely to finish high school, are more likely to be poor as adults, and are more likely to rely on public assistance, compared with adolescents who delay childbearing. Children born to adolescents are more likely to have poorer educational, behavioral, and health outcomes throughout their lives, compared with children born to older parents. Moreover, teen childbearing costs U.S. taxpayers billions of dollars through public assistance payments and through social services, such as health care and (sometimes) foster care.

This Adolescent Health Highlight presents key research findings about teen pregnancy and childbearing, including information about numbers and rates, adolescent attitudes about teen pregnancy, and racial and geographic differences in teen birth rates. It also discusses research and program initiatives that focus on the role and responsibilities of males in the context of teen pregnancy.

## Teen pregnancy by the numbers

In the U.S. in 2009, the most recent year for which data are available, an estimated 709,000 adolescent females ages 15-19 became pregnant. This is roughly seven percent of all U.S. females in this age range.

The teen pregnancy rate—the number of all pregnancies per 1,000 adolescent females ages 15-19 in a given year regardless of whether they end in a live birth, miscarriage, or abortion—is another way to measure teen pregnancy.





Notably, the teen pregnancy rate declined by 51 percent between 1990 and 2009, from 116.2 to 56.8 pregnancies per 1,000 adolescents. This decline has been attributed both to more adolescents waiting to have sexual intercourse and to increased contraceptive use. Teen pregnancy rates declined across all major racial and ethnic groups.

Thirteen percent of females said they would be "a little pleased" or "very pleased" if they became pregnant, and 19 percent of males said they would have similar sentiments if they were to get a partner pregnant.

Despite these declines, teen pregnancy and childbearing remain pressing societal issues. The U.S. Department of Health and Human Services has identified reducing teen and unintended pregnancy as one of its key priorities, and the Centers for Disease Control and Prevention has named teen pregnancy as one of its 10 "winnable battles" (defined as public health priorities with large-scale impact on health and with known, effective strategies to address them). See <a href="http://www.cdc.gov/WinnableBattles/TeenPregnancy/index.html">http://www.cdc.gov/WinnableBattles/TeenPregnancy/index.html</a> for more information.

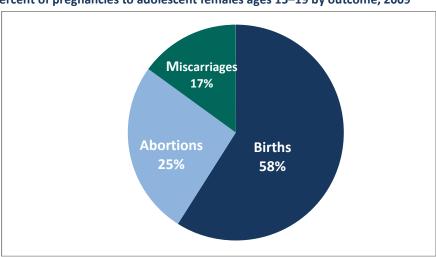
## Adolescent attitudes about teen pregnancy

Most teen pregnancies are unintended. In other words, the pregnancies are unwanted or occurred "too soon." In 2006, 82 percent of all pregnancies to 15- to 19-year-old females were unintended, according to a national survey of adolescents. Additionally, data from 2006-2010 indicate that 58 percent of never-married adolescent females ages 15-19 reported they would be "very upset" if they became pregnant, while 46 percent of never-married adolescent males in this age group said they would feel the same way about getting a partner pregnant. However, not all adolescents are motivated to avoid a pregnancy. Thirteen percent of females ages 15-19 said that they would be "a little pleased" or "very pleased" if they became pregnant, while 19 percent of their male peers said they would be "a little pleased" or "very pleased" if they got a partner pregnant. The latter attitudes were more common among black and Hispanic adolescents than among white adolescents.

## Proportion of teen pregnancies ending in births, miscarriages, and abortions

In 2009, an estimated 58 percent of pregnancies to adolescent females ages 15-19 ended in a live birth, 17 percent ended in a miscarriage, and 25 percent ended in an abortion. The rate of abortions among adolescents has declined by 54 percent since 1990.

FIGURE 1: Percent of pregnancies to adolescent females ages 15–19 by outcome, 2009



In 2012, less than one in five (17 percent) births to 15- to 19-yearolds was to a female who had already had one or more birth.

Source: Curtin SC, Abma JC, Ventura SJ, Henshaw SK. *Pregnancy rates for U.S. women continue to drop*. NCHS data brief, no 136. Hyattsville, MD: National Center for Health Statistics. 2013.





In 2012, Hispanic and black adolescent females had the highest birth rates, followed by white adolescent females.

#### Teen births by the numbers

In 2012, there were 29.4 births for every 1,000 adolescent females ages 15-19—almost 305,420 births to females in this age group. The current rate of teen births in the United States is at the lowest level in more than seven decades of tracking; however, it remains substantially higher than that of many other industrialized countries, including Canada and the United Kingdom.

Not all teen births are first births. In 2012, almost one in five births (17 percent) to 15- to 19-year-olds were to teens who had already had one or more birth. Moreover, the vast majority of teen births occur to unmarried youth. In 2012, 89 percent of births to adolescent females under the age of 20 occurred outside of marriage.

#### Differences in teen birth rates by adolescent group

Teen birth rates differ substantially by age, race/ethnicity, and region of the country.

- Most adolescents who give birth are 18 or older; in 2012, 72 percent of all teen births occurred to 18- and 19-year-olds.<sup>5</sup>
- Teen birth rates are highest among black and Hispanic adolescents. In 2012, Hispanic and black adolescent females had 46.3 births and 43.9 births per 1,000 adolescent females, respectively, compared to 20.5 births per 1,000 adolescent females among white adolescent females (see Figure 2).<sup>5</sup>
- Looked at another way, although research-based estimates suggest that 14 percent of all adolescent females in the United States will give birth by their 20<sup>th</sup> birthday, 10 percent of white, 21 percent of black, and 24 percent of Hispanic adolescent females are estimated to do so.<sup>3</sup>
- Substantial geographic variation also exists in adolescent childbearing across the
  United States. In 2011, the lowest teen birth rates were reported in the Northeast
  and upper Midwest, while rates were highest in states across the southern part of
  the country (see Figure 3).9

#### Characteristics associated with having—or not having—a teen birth

Numerous individual, family, and community characteristics have been linked to adolescent childbearing:

- Adolescents who are enrolled in school and engaged in learning (including participating in after-school activities, having positive attitudes toward school, and performing well educationally) tend to be less likely than other adolescents to have or father a baby.<sup>10</sup>
- At the family level, adolescent females whose mothers have lower levels of education or were a teen mom are at increased risk of having a teen birth themselves. Living with both biological parents at age 14 is associated with a reduced risk.<sup>4</sup>
- At the community level, adolescents who live in wealthier neighborhoods with lower levels of unemployment are less likely to have or father a baby than are adolescents in less advantaged neighborhoods.<sup>10</sup>

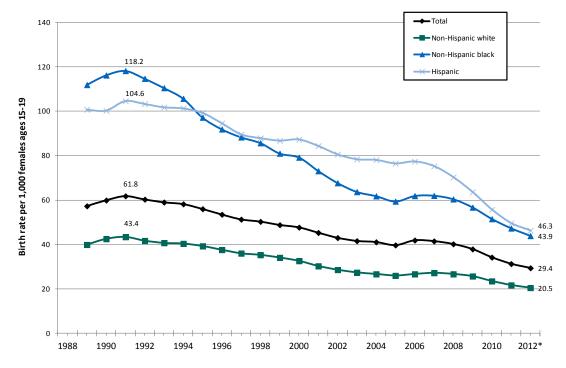
In 2011, the lowest teen birth rates were reported in the Northeast and upper Midwest, while rates were highest in states across the southern part of the country.





FIGURE 2: Birth rates per 1,000 females ages 15-19, by race/ethnicity and Hispanic origin, selected years, 1989-2012

Adolescents who are enrolled in school and engaged in learning are less likely than other adolescents to have or father a baby.



\*Data for 2012 are preliminary

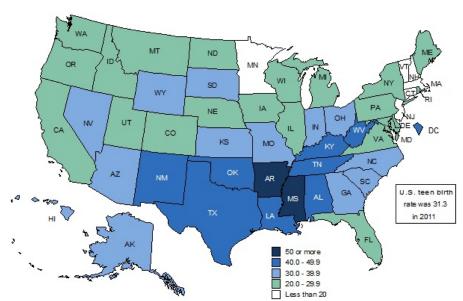
Sources: Hamilton, B. E., Martin, J. A., & Ventura, S. J. (2013). *Births: Preliminary Data for 2012*. Hyattsville, MD: National Center for Health Statistics. Retrieved September 6, 2013, from

http://www.cdc.gov/nchs/data/nvsr/nvsr62/nvsr62 03.pdf

Martin, J. A., Hamilton, B. E., Ventura, S. J., Osterman, M. J. K., & Mathews, T. J. (2013). *Births: Final data for 2011*. Hyattsville, MD: National Center for Health Statistics. Retrieved September 6, 2013, from <a href="http://www.cdc.gov/nchs/data/nvsr/nvsr62/nvsr62">http://www.cdc.gov/nchs/data/nvsr/nvsr62/nvsr62</a> 01.pdf

FIGURE 3: Teenage birth rates for 15-19-year-olds by state, 2011

Research and program approaches are increasingly focusing on the role of males in teenage pregnancy and childbearing.



Source: Martin, J. A., Hamilton, B. E., Ventura, S. J., Osterman, M. J. K., & Mathews, T. J. (2013). Births: Final data for 2011. National Vital Statistics Reports 62(1). Hyattsville, MD: National Center for Health Statistics.





### What adolescents need to do to avoid pregnancy

Abstinence from sexual intercourse is the most effective way to prevent unplanned or unintended pregnancies. However, in 2011, 47 percent of high school students reported having had sexual intercourse one or more times. <sup>11</sup> Thus, it is essential that these teens use effective contraceptives—including condoms, birth control pills, the patch, the vaginal ring, an intrauterine device (IUD), an implant, and injectable birth control methods—and that they use them every time they have sexual intercourse. <sup>12</sup>

Research and program approaches are increasingly focusing on the role of males, recognizing that the beliefs and behavior of adolescent males are central to pregnancy prevention.

#### Efforts to address male involvement in teen pregnancy and childbearing

Research and program approaches are increasingly focusing on the role of males, recognizing that the beliefs and behavior of adolescent males are central to pregnancy prevention. In addition, efforts to promote responsible sexual behavior among males and females increasingly recognize the need to develop vital emotional and interpersonal skills necessary for successful relationships, as well as reduce some of the gender stereotypes that shape expectations about behavior. Importantly, pregnancy prevention efforts need to occur in multiple settings: at home, in schools, in communities, and through health providers.

#### **Resources**

The Child Trends DataBank includes brief summaries on well-being indicators, including several that relate to teen pregnancy and teen births:

- Teen pregnancy: <a href="http://www.childtrends.org/?indicators=teen-pregnancy">http://www.childtrends.org/?indicators=teen-pregnancy</a>
- Teen births: <a href="http://www.childtrends.org/?indicators=teen-births">http://www.childtrends.org/?indicators=teen-births</a>
- Teen abortions: <a href="http://www.childtrends.org/?indicators=teen-abortions">http://www.childtrends.org/?indicators=teen-abortions</a>
- Unintended births: http://www.childtrends.org/?indicators=unintended-births
- Sexually active teens: <a href="http://www.childtrends.org/?indicators=sexually-active-teens">http://www.childtrends.org/?indicators=sexually-active-teens</a>
- Sexually experienced teens: <a href="http://www.childtrends.org/?indicators=sexually-experienced-teens">http://www.childtrends.org/?indicators=sexually-experienced-teens</a>
- Condom use: http://www.childtrends.org/?indicators=condom-use
- Birth control pill use: <a href="http://www.childtrends.org/?indicators=birth-control-pill-use">http://www.childtrends.org/?indicators=birth-control-pill-use</a>

The Childs Trends <u>LINKS</u> (Lifecourse Interventions to Nurture Kids Successfully) database summarizes evaluations of out-of-school time programs that work (or not) to enhance children's development. The LINKS Database is user-friendly and directed especially to policy makers, program providers, and funders.

- Programs related to the reduction of teen pregnancy and childbearing can be found by selecting the boxes on births, teen pregnancy, sexual activity, and/or condom use and contraception under the Reproductive Health category.
- Evaluations of programs proven to work (or not) in reducing teen pregnancies and births, in addition to other reproductive health and contraceptive behaviors, are summarized in the fact sheet What works for adolescent reproductive health: Lessons from experimental evaluations of programs and interventions.

The Childs Trends What Works LINKS database summarizes evaluations of out-ofschool time programs that work (or do not) to enhance children's development.





#### Other selected resources:

- The Office of Adolescent Health has compiled a database of evidence-based pregnancy prevention programs, including several that work for both genders and many that effectively build emotional and interpersonal skills (<a href="http://www.hhs.gov/ash/oah/oah-initiatives/teen-pregnancy/db/">http://www.hhs.gov/ash/oah/oah-initiatives/teen-pregnancy/db/</a>).
- The nation's Teen Pregnancy Prevention Goals can be found at http://www.cdc.gov/TeenPregnancy/PreventTeenPreg.htm.
- The Centers for Disease Control and Prevention has websites on teen pregnancy (<a href="http://www.cdc.gov/teenpregnancy/">http://www.cdc.gov/teenpregnancy/</a>) and ways to prevent pregnancy (<a href="http://www.cdc.gov/reproductivehealth/UnintendedPregnancy/Contraception.htm">http://www.cdc.gov/reproductivehealth/UnintendedPregnancy/Contraception.htm</a>).
- Federally funded Title X family planning clinics offer low-cost contraceptive services and pregnancy testing for qualifying patients. Adolescents and others can find a Title X funded clinic near their homes at <a href="http://www.hhs.gov/opa/">http://www.hhs.gov/opa/</a> ("Find a Family Planning Clinic" on the right side of the page).

#### **Acknowledgements**

The authors would like to thank Lina Guzman at Child Trends for her careful review of and helpful comments on this brief.

Editor: Harriet J. Scarupa

#### References

<sup>1</sup> Hoffman, S. D., & Maynard, R. A. (Eds.). (2008). *Kids having kids: economic costs and social consequences of teen pregnancy* (2nd ed.). Washington, DC: Urban Institute Press.

<sup>&</sup>lt;sup>2</sup> Finer, L. B., & Zolna, M. R. (2011). Unintended pregnancy in the United States: Incidence and disparities, 2006. *Contraception,* 84(5), 478-485.

<sup>&</sup>lt;sup>3</sup> Welti, K. (2012). *Child Trends' analysis of National Vital Statistics System birth data*. Washington, DC: Child Trends.

<sup>&</sup>lt;sup>4</sup> Martinez, G., Copen, C. E., & Abma, J. C. (2011). *Teenagers in the United States: sexual activity, contraceptive use, and childbearing, 2006-2010 National Survey of Family Growth*: National Center for Health Statistics. Vital Health Stat 23(31). Retrieved September 12, 2013, from <a href="http://www.cdc.gov/nchs/data/series/sr-23/sr23-031.pdf">http://www.cdc.gov/nchs/data/series/sr-23/sr23-031.pdf</a>

<sup>&</sup>lt;sup>5</sup> Hamilton, B. E., Martin, J. A., & Ventura, S. J. (2013). *Births: Preliminary Data for 2012*. Hyattsville, MD: National Center for Health Statistics. Retrieved November 12, 2013, from <a href="http://www.cdc.gov/nchs/data/nvsr/nvsr62/nvsr62">http://www.cdc.gov/nchs/data/nvsr/nvsr62/nvsr62</a> 03.pdf

<sup>&</sup>lt;sup>6</sup> Curtin, S. C., Abma, J. C., Ventura, S. J., & Henshaw, S. K. (2013). *Pregnancy rates for U.S. women continue to drop.* Hyattsville, MD: National Center for Health Statistics. Retrieved December 6, 2013, from <a href="http://www.cdc.gov/nchs/data/databriefs/db136.htm">http://www.cdc.gov/nchs/data/databriefs/db136.htm</a>

<sup>&</sup>lt;sup>7</sup> United Nations Statistics Division. (2011). *Demographic Yearbook 2009-2010*. New York, NY: United Nations. Retrieved September 6, 2013, from <a href="http://unstats.un.org/unsd/demographic/products/dyb/dyb2009-2010.htm">http://unstats.un.org/unsd/demographic/products/dyb/dyb2009-2010.htm</a>

<sup>&</sup>lt;sup>8</sup> Santelli, J. S., Lindberg, L. D., Finer, L. B., & Singh, S. (2007). Explaining recent declines in adolescent pregnancy in the United States: the contribution of abstinence and improved contraceptive use. *American Journal of Public Health 97*(1), 150-156.

<sup>&</sup>lt;sup>9</sup> Martin, J. A., Hamilton, B. E., Ventura, S. J., Osterman, M. J. K., & Mathews, T. J. (2013). *Births: Final data for 2011*. National Vital Statistics Reports 62(1). Hyattsville, MD: National Center for Health Statistics. Retrieved September 6, 2013, from <a href="http://www.cdc.gov/nchs/data/nvsr/nvsr62/nvsr62">http://www.cdc.gov/nchs/data/nvsr/nvsr62/nvsr62</a> 01.pdf



## **ADOLESCENT HEALTH HIGHLIGHT**

## Teen Pregnancy and Childbearing, December 2013

<sup>10</sup> Kirby, D., & Lepore, G. (2007). Sexual risk and protective factors: factors affecting teen sexual behavior, pregnancy, childbearing and sexually transmitted disease. Washington, DC: ETR Associates and The National Campaign to Prevent Teen and Unplanned Pregnancy. Retrieved September 6, 2013, from <a href="http://www.thenationalcampaign.org/ea2007/protective-factors-SUM.pdf">http://www.thenationalcampaign.org/ea2007/protective-factors-SUM.pdf</a>

<sup>&</sup>lt;sup>11</sup> Centers for Disease Control and Prevention. (2012). Youth risk behavior surveillance-United States, 2011. *Morbidity and Mortality Weekly Report*, 61(4). Retrieved September 6, 2013, from <a href="http://www.cdc.gov/mmwr/pdf/ss/ss6104.pdf">http://www.cdc.gov/mmwr/pdf/ss/ss6104.pdf</a>

<sup>&</sup>lt;sup>12</sup> Centers for Disease Control and Prevention. (2013). *Contraception*. Retrieved September 6, 2013, from http://www.cdc.gov/reproductivehealth/UnintendedPregnancy/Contraception.htm

<sup>&</sup>lt;sup>13</sup> Manlove, J., Terry-Humen, E., Ikramullah, E., & Holcombe, E. (2008). *Sexual and reproductive health behaviors among teen and young adult men: A descriptive portrait.* (Research Brief). Washington, DC: Child Trends. Retrieved September 6, 2013, from <a href="http://www.childtrends.org/wp-content/uploads/2008/10/Teen-Sexual-Health.pdf">http://www.childtrends.org/wp-content/uploads/2008/10/Teen-Sexual-Health.pdf</a>

<sup>&</sup>lt;sup>14</sup> Barber, B., & Eccles, J. (2003). The joy of romance: healthy adolescent relationships as an educational agenda. In P. Florsheim (Ed.), *Adolescent romantic relations and sexual behavior: theory, research, and practical implications* (pp. 355-370). Mahwah, NJ: Lawrence Erlbaum Associates.